

Product informationVELUX INTEGRA® Solar centre-pivot roof window GGL





Product description

- No wiring photovoltaic solar cell on the window top cover powers the window operator
- Icon based control pad with eight pre-set programs. The programs can manage products and control the indoor climate – also possible to design personal programs
- Pre-installed hidden window operator
- Silent motor operation
- Built-in rain sensor ensures that the window closes automatically in case of rain
- Easy installation of solar powered decoration and sunscreening products
- Control pad uses secure radio frequency (RF) technology to operate individual or groups of roof windows, blinds, awnings and roller shutters from anywhere in the building
- · Control pad can operate up to 200 products
- Rechargeable battery charged by the PV solar cell
- · Safety circuit prevents battery from total discharge
- Ventilation flap allows fresh air to circulate even when your window is closed
- Integrated dust and insect filter

Roof pitch

• Can be installed in roof pitches between 15° and 90°

Materials

- High quality natural pinewood coated with impregnation and layers of water-based acrylic clear lacquer or white paint
- VELUX ThermoTechnology $^{\text{TM}}$ insulation ensures an excellent energy performance
- Maintenance-free exterior covers in lacquered aluminium

Downloads

For installation instructions, CAD drawings, 3D BIM objects, 3D GDL objects etc, please visit www.velux.co.uk

Certifications



The VELUX product factories guarantee quality systems implementation process and environmental management systems through appropriate accreditations ISO 9001 and ISO 14001

EUTR

In compliance with the EU Timber Regulation (EUTR), EU regulation 995/2010

REACH

We are aware of the REACH regulation and acknowledge the obligations. No products are obliged to be registered in accordance to REACH and none of our products contains any Substances of Very High Concern.



Available sizes and daylight area

	472 mm	550 mm	660 mm	780 mm	942 mm	1140 mm	1340 mm
778 mm		GGL CK02					
978 mm	GGL BK04	GGL CK04	GGL FK04	GGL MK04	GGL PK04		GGL UK04
1178 mm	(0.29)	(0.29) GGL CK06	(0.38) GGL FK06	(0.47) GGL MK06	(0.60) GGL PK06	GGL SK06	(0.91)
1398 mm			GGL FK08	GGL MK08	GGL PK08	GGL SK08	GGL UK08
1600 mm				GGL MK10	GGL PK10	GGL SK10	GGL UK10

() = Effective daylight area, m^2



Recommended application

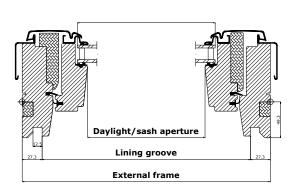
VELUX INTEGRA® Solar roof windows are

- perfect for replacement of old roof windows as no wiring is required
- ideal for out-of-reach situations or when extra convenience is needed

VELUX INTEGRA® control pad with intelligent programs ensures

- a perfect level of energy efficiency and comfort
- easy ventilation and better indoor air quality

Width

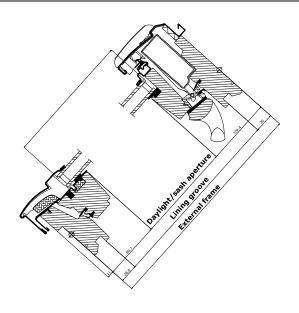


Lining measurements

Size	Width (mm)
BK	417
CK	495
FK	605
MK	725
PK	887
SK	1085
UK	1285

Size	Height (mm)
02	719
04	919
06	1119
08	1339
10	1549

Height





Technical values

	60	66	70
Uw [W/m²K]	1.3	1.0	1.3
U _g [W/m ² K]	1.0	0.5	1.0
Rw [dB]	37	37	35
g[]	0.30	0.51	0.46
τν []	0.62	0.71	0.68
τυν []	0.05	0.05	0.05
Air permeability [class]	4	4	4

Thermal improvements such as lower U-value (U_w) and lower linear heat loss coefficient (ϕ) can, for some variants, be obtained with frame insulation collar and/or recessed installation.

Glazing structure

	60	66	70
Inner glass pane	2×3 mm laminated float with low ϵ coating	2×3 mm laminated float with low ϵ coating	2×3 mm laminated float with low ϵ coating
Middle glass pane	-	3 mm heat strengthened float with low ϵ coating	-
Outer glass pane	6 mm toughened with coatings	4 mm toughened with coatings	4 mm toughened
Cavity	15 mm	2 x 12 mm	15 mm
Glass panes	Double	Triple	Double
Gas filling	Argon	Krypton	Argon



Glazing features

		60	66	70
*	Heat insulation Low energy glazing provides reduced heat loss through the window and enhanced indoor comfort.	••	•••	•
3 *	Solar gain In the wintertime, the heat from the sun entering through the windows is a usable solar gain.	•	••	•••
3 '	Solar protection In warm climates and in rooms with large window areas, a sun protective coating provides a better indoor climate during summer periods. Alternatively, exterior sunscreening can be installed.	•••		
	Sound insulation A combination of laminated glass and optimal glass thickness provides better sound insulation. Frame/sash construction and gaskets are equally important.	•••	•••	••
3	Security Thicker laminated inner glass pane designed to increase resistance to manual attack (burglary).	•	•	•
	Energy balance The energy balance represents the ability of the roof window to utilise the passive solar gain and keep in the heat during winter and its ability to protect against the risk of overheating during summer. Sunscreening products can further improve indoor summer comfort.	1	/	/
D,	Safety Laminated inner glass is designed to hold the fragments together if the glass breaks. We recommend that you consider using glass units with laminated glass on the inside for windows placed above areas where people sleep, play or work.	/	/	/
****	Outside strength Toughened outer glass pane makes your glazing more resistant to hail, heavy wind and snow loads.	/	/	/
	Delayed fading of materials Inner laminated glass protects materials behind the glass against UV radiation and therefore delays fading of the materials.	/	/	/
(4)	Rain noise reduction The combination of laminated glass and extra thick glass helps provide a significant, audible reduction of rainfall sound. Frame/sash construction and gaskets are equally important.	/	/	
	Easy-to-clean The easy-to-clean coating minimises the cleaning frequency of the outer glass pane and gives you a clearer view in case of rain.	/	1	

• Good •• Better ••• Best Feature included in glazing variant



Technical values, ventilation through ventilation flap

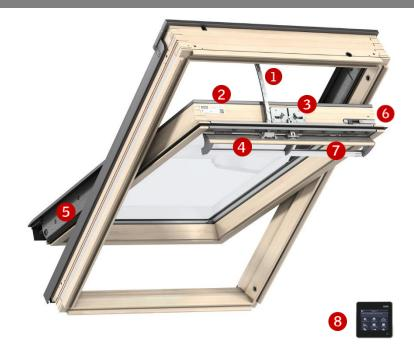
	Windows with double glazing					
Property	Width					
	CK	FK	МК	PK	SK	UK
Air flow characteristics [I/s]	1.9	2.3	2.8	3.4	4.1	4.8
Air flow exponent [-]	0.53	0.53	0.53	0.53	0.53	0.53
Ventilation capacity at 4 Pa [I/s]	4.0	4.8	5.8	7.1	8.5	10.0
Ventilation capacity at 8 Pa [I/s]	5.7	6.9	8.4	10.2	12.3	14.5
Ventilation capacity at 10 Pa [I/s]	6.4	7.8	9.5	11.5	13.9	16.3
Ventilation capacity at 20 Pa [I/s]	9.3	11.3	13.7	16.6	20.1	23.5
Equivalent area through ventilation flap [mm2]	2600	3100	3700	4600	5600	6600
Geometrical free area [mm2]	2800	3700	4500	6100	7200	10600

tbd: to be determined

	Windows with triple glazing					
Property	Width					
	CK	FK	MK	PK	SK	UK
Air flow characteristics [I/s]	1.2	1.3	1.5	1.7	2.1	2.4
Air flow exponent [-]	0.63	0.63	0.63	0.63	0.63	0.63
Ventilation capacity at 4 Pa [I/s]	2.8	3.1	3.5	4.1	4.9	5.7
Ventilation capacity at 8 Pa [I/s]	4.3	4.8	5.4	6.3	7.6	8.9
Ventilation capacity at 10 Pa [I/s]	4.9	5.5	6.2	7.3	8.2	10.2
Ventilation capacity at 20 Pa [I/s]	5.5	6.2	6.9	8.1	9.8	11.5
Equivalent area through ventilation flap [mm2]	2000	2200	2500	2900	3500	4100
Geometrical free area [mm2]	2800	3700	4500	6100	7200	10600



Visible features







When operated with the control pad, the window opens variably up to 200 mm. The window can also be opened manually, eg in case of power failure



Data plate

Each VELUX roof window has a unique data plate showing type, size, variant etc of the window. QR code with link to local mobile website



Lock casing

Electro-galvanised steel



Ventilation flap with control bar

The ventilation flap is designed with a control bar to allow for manual operation



Thermo**Technology**™

Excellent insulation

Elements of expanded polystyrene ensure an excellent energy performance



6 Barrel bolt

The roof window can be rotated and secured in position with a barrel bolt to ensure safe and easy cleaning of the outside pane from the inside



Pick&Click!*



With the pre-installed VELUX Pick&Click!™ brackets, installation of solar powered blinds could not be easier



8 Control pad

Unique VELUX INTEGRA® control pad featuring touch screen with swipe function and pre-set programs



Visible features







The built-in rain sensor ensures that the window closes automatically if it starts raining



Click-on covers

Click-on covers make installation easier, faster and safer



Window operator and chain

Fully integrated, hidden motor with chain. Silent motor operation



4 Laminated pane

Laminated inner glass on all variants for personal safety



5 Pivot hinge

VELUX high quality pivot hinge provides stability and perfect sash balance. Electro-galvanised steel



Cleaning and maintenance



To clean the outer pane from the inside, rotate sash and secure in cleaning position with barrel bolt.



VELUX repair and maintenance kits are available.

Exterior covers

Material	NCS standard colour	RAL nearest standard colour
Lacquered aluminium (-0) grey	S 7500-N	7043
Lacquered aluminium (-5) black	S 9000-N	9005
Copper (-1)	-	-
Titanium zinc (-3)	-	-

Special colour requests, please contact enquiries@velux.co.uk

Interior finish

Clear lacquer	Impregnation and layers of water-based acrylic lacquer		
White paint	Impregnation and layers of water-based acrylic lacquer and paint, NCS standard colour: S 0500-N, nearest RAL standard colour: 9003.		

Special colour requests, please contact enquiries@velux.co.uk

Blinds, awnings and shutters



Interior sunscreening Blackout blind Roller blind Flying pleated blind Double pleated energy blind Venetian blind Duo blackout blind



Exterior sunscreening

Awning blind Roller shutter



Additional accessories

Insect roller screen



- A Available in manual and solar powered versions
 Available in manual version
 The mains and solar powered versions are part of the VELUX INTEGRA® product range.

Flashings and installation products



Flashings:

- ED- for single installationEB- for twin installation
- EK- for combi installation

Available for standard and recessed installation

Installation products:

- Installation set BDX 2000 (incl. BFX)
 Underfelt collar BFX 1000 incl. transverse drainage gutter
 Vapour barrier collar BBX 0000

- Linings LS- (incl. BBX)
 Kit for lining LSG 1000 (incl. BBX)



Technical information

Roof window: See brochure or price list for variants. Control pad: ABS, white (NCS S 1000-N), black (RAL 9005) and metallic grey. Window operator: PBT with glass fibre, black (NCS S 9000-N) and stainless steel chain. Rain sensor: PC with glass fibre, black (NCS S 9000-N) Size and weight Size of product including packaging: The same as equivalent manually operated roof window.	
Size and weight Size of product including packaging: The same as equivalent manually operated roof window.	
Weight: Approx 3 kg more than equivalent manually operated roof window. Control pad: $95 \times 95 \times 23$ mm (W \times H \times D), 114 g (with batteries 184 g).	
The window is classified in protection class IP44. The window operator hidden in the top cover and functions at temperatures between -10°C and +60°C. The control pad is for indoor use, maximum ambient temperature 50°C. Radio frequency range: 200 m free field. Depending on building construction, the indoor range is approximat Installation in rooms with a high level of humidity must comply with relevant regulations (contact a qualified electrician if necessary).	ely 20 m.
Window opening Max 200 mm within 35 seconds. Due to a shorter chain, small/special window sizes have a different window opening. Window opening for sizes01 and02 = 135 mm. Window opening for sizes25 and27 = 38 mm.	
Power consumption Window operator: 90 uA standby, supplied by the battery. Battery: High performance battery, 10.8 V d.c., NiMH, type VELUX. Recharged continuously by the solar cell. charged battery allows up to 300 operations without recharging. Expected battery lifetime of the solar powered window operator: Approximately 10 years. Solar cell: Charge current 0-80 mA (photovoltaic), dependent on the weather conditions. Control pad: 3 x alkaline AA/LR6 (1.5 V) batteries. Expected battery lifetime: Approximately 1 year.	A fully
Motor capacity Traction capacity: Min 225 N Pressure capacity: Min 150 N	
The window is based on radio frequency (RF) technology, 868 MHz range, and is compatible with other productive io-homecontrol® logo. Subsequent installation of VELUX INTEGRA® Solar roller shutter SSL or VELUX INTEGRA® Solar awning blind possible if the window size code is MK, PK, SK or UK Only these sizes have enough room for the solar the roller shutter top casing or the awning blind top cover. Installation of VELUX INTEGRA® Solar roller shutter SSL or VELUX INTEGRA® Solar awning blind MSL require plate kit ZOZ 213. The kit must be purchased separately. Please note that the roller shutter must be io-homecontrol® labelled to be compatible with the VELUX INTEGRA® solar GGL and Please note that if these products are combined with VELUX INTEGRA® Solar roller shutter SSL or VELUX INT Solar awning blind MSL, the battery recharging capability of the interior solar decoration and sunscreening products may cause damage or malfunction.	MSL is r cell on s adaptor RA® Solar GGU. EGRA®
CE marking The window is CE-marked to indicate that it is in accordance with the EU directives CPD, LVD, MD, R&TTE an household, trade and light industry.	d EMC for
Note This sheet describes the added features of VELUX INTEGRA® Solar roof window GGL compared with manually VELUX roof window GGL. For further information on the features and specifications of GGL, please see the more brochure. We reserve the right to make technical changes.	